
Cree® XLamp® XHP50 LEDs



PRODUCT DESCRIPTION

Powered by Cree's groundbreaking SC5 Technology[™] Platform, the XLamp XHP50 LED is a member of Cree's Extreme High . Power (XHP) class of LEDs that redefines lumen density and reliability to radically reduce system costs by up to 40 percent. At its maximum current, the XHP50 LED delivers twice the light output of the industry's . brightest single-die LED, the XLamp XM-L2 LED, with similar lumens per watt and . without increasing the package footprint. The XHP50 LED also achieves longer · lifetime at higher operating temperatures than previous LED technology. The result is significantly lower thermal, mechanical and • optical costs at the system level.

FEATURES

- Available in white, configurable to 6 V or 12 V by PCB layout
- Available in 5-step EasyWhite[®] bins at 3000 K to 5000 K CCT, 3-step EasyWhite bins at 2700 K to 5000 K and 2-step EasyWhite bins at 2700 K to 4000 K CCT
- Available in ANSI white bins at 3000 K to 7000 K CCT
- Available in standard, 70-, 80-, and 90-minimum CRI options
- Binned at 85 °C
- Maximum drive current: 3000 mA (6 V), 1500 mA (12 V)
- Low thermal resistance: 1.2 °C/W
- Wide viewing angle: 120°
- Unlimited floor life at ≤ 30 °C/85% RH
- Reflow solderable JEDEC J-STD-020C
- RoHS and REACh compliant
- UL[®] recognized component (E349212)

TABLE OF CONTENTS

Characteristics2
Flux Characteristics, EasyWhite® Order
Codes and Bins3
Flux Characteristics, ANSI White Order
Codes and Bins7
Relative Spectral Power Distribution 11
Relative Flux vs. Junction Temperature 11
Electrical Characteristics12
Relative Flux vs. Current 13
Relative Chromaticity vs Current14
Relative Chromaticity vs Temperature 15
Typical Spatial Distribution15
Thermal Design 16
Performance Groups – Luminous Flux 17
Performance Groups – Chromaticity 17
Cree's Standard White Chromaticity
Regions Plotted on the 1931 CIE Curve 21
Cree's Standard Cool White Kits Plotted
on ANSI Standard Chromaticity Regions 24
Cree's Standard Warm and Neutral White
Kits Plotted on ANSI Standard
Chromaticity Regions25
Bin and Order-Code Formats 26
Reflow Soldering Characteristics 27
Notes 28
Mechanical Dimensions 30
Electrical Configuration 32
Tape and Reel 32
Packaging

Copyright © 2014-2017 Cree, Inc. All rights reserved. The information in this document is subject to change without notice. Cree®, XLamp® and EasyWhite® are registered trademarks and the Cree logo and SC5 Technology™ are trademarks of Cree, Inc. UL® and the UR logo are registered trademarks of UL LLC.

CHARACTERISTICS

XHP50 LEDs are tested and binned in production in the 12-V configuration. See the Mechanical Dimensions section on page 30 for pad layout options.

Characteristics	Unit	Minimum	Typical	Maximum
Thermal resistance, junction to solder point	°C/W		1.2	
Viewing angle (FWHM)	degrees		120	
Temperature coefficient of voltage (6 V)*	mV/°C		-4.5	
Temperature coefficient of voltage (12 V)	mV/°C		-9	
ESD withstand voltage (HBM per Mil-Std-883D)	V			8000
DC forward current (6 V)*	mA			3000
DC forward current (12 V)	mA			1500
Reverse voltage	V			-5
Forward voltage (6 V, @ 1400 mA, 85 °C)*	V		5.75	6.3
Forward voltage (12 V, @ 700 mA, 85 °C)	V		11.5	12.6
LED junction temperature	°C			150

Note:

* Data for the 6-V configuration is calculated and for reference only.

FLUX CHARACTERISTICS, EASYWHITE® ORDER CODES AND BINS

The following table provides order codes for XLamp XHP50 LEDs. For a complete description of how the flux and chromaticity groups are reflected in the bin code and order code nomenclature, please see the Bin and Order Code Formats section (page 26).

Binning condition: $T_J = 85 \text{ °C}$; 12 V, $I_F = 700 \text{ mA}$ Reference condition: $T_J = 85 \text{ °C}$; 6 V, $I_F = 1400 \text{ mA}$

	C	RI	Minir	num Lumin	ous Flux		2-Step		3-Step		5-Step	
Nominal CCT	Min	Тур	Group	Flux (lm) @ 85 °C	Flux (lm) @ 25 °C*	Group	Order Code	Group	Order Code	Group	Order Code	
			J4	1120	1284						XHP50A-00-0000- 0D0BJ450E	
	70		J2	1040	1192					50E	XHP50A-00-0000- 0D0BJ250E	
			H4	970	1112						XHP50A-00-0000- 0D0BH450E	
			J2	1040	1192				XHP50A-00-0000- 0D0HJ250G			
	80		H4	970	1112			50G	XHP50A-00-0000- 0D0HH450G			
5000 K			H2	900	1032				XHP50A-00-0000- 0D0HH250G			
				H2	900	1032				XHP50A-00-0000- 0D0UH250G		
				G4	840	963				XHP50A-00-0000- 0D0UG450G		
	90		G2	780	894			50G	XHP50A-00-0000- 0D0UG250G			
			F4	730	837			XHP50A-00-0000- 0D0UF450G				
			F2	680	780				XHP50A-00-0000- 0D0UF250G			

- Cree maintains a tolerance of ±7% on flux and power measurements, ±0.005 on chromaticity (CCx, CCy) measurements and a tolerance of ±2 on CRI measurements. See the Measurements section (page 28).
- Cree XLamp XHP50 LED order codes specify only a minimum flux bin and not a maximum. Cree may ship reels in flux bins higher than the minimum specified by the order code without advance notice. Shipments will always adhere to the chromaticity bin restrictions specified by the order code.
- * Flux values @ 25 °C are calculated and for reference only.



FLUX CHARACTERISTICS, EASYWHITE® ORDER CODES AND BINS - CONTINUED

	С	RI	Minir	num Lumin	ous Flux		2-Step		3-Step		5-Step			
Nominal CCT	Min	Тур	Group	Flux (lm) @ 85 °C	Flux (lm) @ 25 °C*	Group	Order Code	Group	Order Code	Group	Order Code			
			J4	1120	1284						XHP50A-00-0000- 0D0BJ445E			
	70		J2	1040	1192					45E	XHP50A-00-0000- 0D0BJ245E			
			H4	970	1112						XHP50A-00-0000- 0D0BH445E			
	80		H4	970	1112				XHP50A-00-0000- 0D0HH445G					
4500 K			H2	900	1032			45G	XHP50A-00-0000- 0D0HH245G					
4300 K			G4	840	963				XHP50A-00-0000- 0D0HG445G					
			G4	840	963				XHP50A-00-0000- 0D0UG445G					
	90		G2	780	894			45G	XHP50A-00-0000- 0D0UG245G					
	50		F4	730	837			430	XHP50A-00-0000- 0D0UF445G					
			F2	680	780				XHP50A-00-0000- 0D0UF245G					
						J4	1120	1284						XHP50A-00-0000- 0D0BJ440E
	70		J2	1040	1192					40E	XHP50A-00-0000- 0D0BJ240E			
			H4	970	1112						XHP50A-00-0000- 0D0BH440E			
			H4	970	1112		XHP50A-00-0000- 0D0HH440H		XHP50A-00-0000- 0D0HH440G					
4000 K	80		H2	900	1032	40H	XHP50A-00-0000- 0D0HH240H	40G	XHP50A-00-0000- 0D0HH240G					
4000 K			G4	840	963		XHP50A-00-0000- 0D0HG440H		XHP50A-00-0000- 0D0HG440G					
			G4	840	963		XHP50A-00-0000- 0D0UG440H		XHP50A-00-0000- 0D0UG440G					
	90		G2	780	894	40H	XHP50A-00-0000- 0D0UG240H	40G	XHP50A-00-0000- 0D0UG240G					
	20	F4	F4	730	837	40H	XHP50A-00-0000- 0D0UF440H		XHP50A-00-0000- 0D0UF440G					
			F2	680	780		XHP50A-00-0000- 0D0UF240H		XHP50A-00-0000- 0D0UF240G					

- Cree maintains a tolerance of ±7% on flux and power measurements, ±0.005 on chromaticity (CCx, CCy) measurements and a tolerance of ±2 on CRI measurements. See the Measurements section (page 28).
- Cree XLamp XHP50 LED order codes specify only a minimum flux bin and not a maximum. Cree may ship reels in flux bins higher than the minimum specified by the order code without advance notice. Shipments will always adhere to the chromaticity bin restrictions specified by the order code.
- * Flux values @ 25 °C are calculated and for reference only.

FLUX CHARACTERISTICS, EASYWHITE® ORDER CODES AND BINS - CONTINUED

	С	RI	Minir	num Lumin	ous Flux		2-Step		3-Step		5-Step
Nominal CCT	Min	Тур	Group	Flux (lm) @ 85 °C	Flux (lm) @ 25 °C*	Group	Order Code	Group	Order Code	Group	Order Code
	70		H4	970	1112					35E	XHP50A-00-0000- 0D0BH435E
	70		H2	900	1032					30E	XHP50A-00-0000- 0D0BH235E
			H4	970	1112		XHP50A-00-0000- 0D0HH435H		XHP50A-00-0000- 0D0HH435G		
	80		H2	900	1032	35H	XHP50A-00-0000- 0D0HH235H	35G	XHP50A-00-0000- 0D0HH235G		
3500 K			G4	840	963		XHP50A-00-0000- 0D0HG435H		XHP50A-00-0000- 0D0HG435G		
			G4	840	963		XHP50A-00-0000- 0D0UG435H		XHP50A-00-0000- 0D0UG435G		
	90		G2	780	894	35H	XHP50A-00-0000- 0D0UG235H	250	XHP50A-00-0000- 0D0UG235G		
	90		F4	730	837	32H	XHP50A-00-0000- 0D0UF435H	35G	XHP50A-00-0000- 0D0UF435G		
			F2	680	780		XHP50A-00-0000- 0D0UF235H		XHP50A-00-0000- 0D0UF235G		
			H4	970	1112						XHP50A-00-0000- 0D0BH430E
	70		H2	900	1032					30E	XHP50A-00-0000- 0D0BH230E
			G4	840	963						XHP50A-00-0000- 0D0BG430E
			H4	970	1112		XHP50A-00-0000- 0D0HH430H		XHP50A-00-0000- 0D0HH430G		
	80		H2	900	1032	30H	XHP50A-00-0000- 0D0HH230H	30G	XHP50A-00-0000- 0D0HH230G		
3000 K	80		G4	840	963	3011	XHP50A-00-0000- 0D0HG430H	306	XHP50A-00-0000- 0D0HG430G		
			G2	780	894		XHP50A-00-0000- 0D0HG230H		XHP50A-00-0000- 0D0HG230G		
			G2	780	894		XHP50A-00-0000- 0D0UG230H		XHP50A-00-0000- 0D0UG230G		
	90		F4	730 837 XHP50A-00-0000- 0D0UF430H	200	XHP50A-00-0000- 0D0UF430G					
		30H XHP50A-00-0000- 0D0UF230H	30G	XHP50A-00-0000- 0D0UF230G							
			E4	635	728		XHP50A-00-0000- 0D0UE430H		XHP50A-00-0000- 0D0UE430G		

- Cree maintains a tolerance of ±7% on flux and power measurements, ±0.005 on chromaticity (CCx, CCy) measurements and a tolerance of ±2 on CRI measurements. See the Measurements section (page 28).
- Cree XLamp XHP50 LED order codes specify only a minimum flux bin and not a maximum. Cree may ship reels in flux bins higher than the minimum specified by the order code without advance notice. Shipments will always adhere to the chromaticity bin restrictions specified by the order code.
- * Flux values @ 25 °C are calculated and for reference only.

FLUX CHARACTERISTICS, EASYWHITE® ORDER CODES AND BINS - CONTINUED

	CRI		Minir	Minimum Luminous Flux		2-Step		3-Step		5-Step								
Nominal CCT	Min	Тур	Group	Flux (lm) @ 85 °C	Flux (lm) @ 25 °C*	Group	Order Code	Group	Order Code	Group	Order Code							
			H2	900	1032		XHP50A-00-0000- 0D0HH227H	27G	XHP50A-00-0000- 0D0HH227G									
	80		G4	840	963	27H	XHP50A-00-0000- 0D0HG427H		XHP50A-00-0000- 0D0HG427G									
2700 K			G2	780	894		XHP50A-00-0000- 0D0HG227H		XHP50A-00-0000- 0D0HG227G									
2700 K			F4	730	837		XHP50A-00-0000- 0D0UF427H		XHP50A-00-0000- 0D0UF427G									
	90	90	90	90	90	90	90	90		F2	680	780	27H	XHP50A-00-0000- 0D0UF227H	27G	XHP50A-00-0000- 0D0UF227G		
			E4	635	728		XHP50A-00-0000- 0D0UE427H		XHP50A-00-0000- 0D0UE427G									

Notes

* Flux values @ 25 °C are calculated and for reference only.

Cree maintains a tolerance of ±7% on flux and power measurements, ±0.005 on chromaticity (CCx, CCy) measurements and a tolerance of ±2 on CRI measurements. See the Measurements section (page 28).

[•] Cree XLamp XHP50 LED order codes specify only a minimum flux bin and not a maximum. Cree may ship reels in flux bins higher than the minimum specified by the order code without advance notice. Shipments will always adhere to the chromaticity bin restrictions specified by the order code.

FLUX CHARACTERISTICS, ANSI WHITE ORDER CODES AND BINS

The following table provides order codes for XLamp XHP50 LEDs. For a complete description of how the flux and chromaticity groups are reflected in the bin code and order code nomenclature, please see the Bin and Order Code Formats section (page 26).

Binning condition: $T_J = 85 \text{ °C}$; 12 V, $I_F = 700 \text{ mA}$

Reference condition: $T_1 = 85 \text{ °C}$; 6 V, $I_E = 1400 \text{ mA}$

Nominal		С	RI	Minin	num Lumin	ous Flux	
CCT	Chromaticity Regions	Min	Тур	Group	Flux l(m) @ 85 °C	Flux (lm) @ 25 °C*	Order Code
		0	68	J4	1120	1284	XHP50A-00-0000-0D00J40DT
		U	08	J2	1040	1192	XHP50A-00-0000-0D00J20DT
		70		J4	1120	1284	XHP50A-00-0000-0D0BJ40DT
		70		J2	1040	1192	XHP50A-00-0000-0D0BJ20DT
	0A, 0B, 0C, 0D,			J2	1040	1192	XHP50A-00-0000-0D0HJ20DT
7000 K	0R, 0S, 0T, 0U, 1A, 1B, 1C, 1D,	80		H4	970	1112	XHP50A-00-0000-0D0HH40DT
	1R, 1S, 1T, 1U			H2	900	1032	XHP50A-00-0000-0D0HH20DT
				H2	900	1032	XHP50A-00-0000-0D0UH20DT
		90		G4	840	963	XHP50A-00-0000-0D0UG40DT
				G2	780	894	XHP50A-00-0000-0D0UG20DT
				F4	730	837	XHP50A-00-0000-0D0UF40DT
		0	68	J4	1120	1284	XHP50A-00-0000-0D00J40CB
		0	00	J2	1040	1192	XHP50A-00-0000-0D00J20CB
		70		J4	1120	1284	XHP50A-00-0000-0D0BJ40CB
	0A, 0B, 0C, 0D,	70		J2	1040	1192	XHP50A-00-0000-0D0BJ20CB
	0R, 0S, 0T, 0U,			J2	1040	1192	XHP50A-00-0000-0D0HJ20CB
6500 K	1A, 1B, 1C, 1D, 1R, 1S, 1T, 1U,	80		H4	970	1112	XHP50A-00-0000-0D0HH40CB
	2A, 2B, 2C, 2D, 2R, 2S, 2T, 2U			H2	900	1032	XHP50A-00-0000-0D0HH20CB
	ZR, 20, 21, 20			H2	900	1032	XHP50A-00-0000-0D0UH20CB
		90		G4	840	963	XHP50A-00-0000-0D0UG40CB
		90		G2	780	894	XHP50A-00-0000-0D0UG20CB
				F4	730	837	XHP50A-00-0000-0D0UF40CB

- Cree maintains a tolerance of ±7% on flux and power measurements, ±0.005 on chromaticity (CCx, CCy) measurements and a tolerance of ±2 on CRI measurements. See the Measurements section (page 28).
- Cree XLamp XHP50 LED order codes specify only a minimum flux bin and not a maximum. Cree may ship reels in flux bins higher than the minimum specified by the order code without advance notice. Shipments will always adhere to the chromaticity bin restrictions specified by the order code.
- * Flux values @ 25 °C are calculated and for reference only.

FLUX CHARACTERISTICS, ANSI WHITE ORDER CODES AND BINS - CONTINUED

Nominal		C	RI	Minir	num Lumin	ous Flux	
CCT	Chromaticity Regions	Min	Тур	Group	Flux l(m) @ 85 °C	Flux (lm) @ 25 °C*	Order Code
		0	68	J4	1120	1284	XHP50A-00-0000-0D00J40E1
		U	68	J2	1040	1192	XHP50A-00-0000-0D00J20E1
		70		J4	1120	1284	XHP50A-00-0000-0D0BJ40E1
		70		J2	1040	1192	XHP50A-00-0000-0D0BJ20E1
				J2	1040	1192	XHP50A-00-0000-0D0HJ20E1
6500 K	1A, 1B, 1C, 1D	80		H4	970	1112	XHP50A-00-0000-0D0HH40E1
				H2	900	1032	XHP50A-00-0000-0D0HH20E1
				H2	900	1032	XHP50A-00-0000-0D0UH20E1
		90		G4	840	963	XHP50A-00-0000-0D0UG40E1
		90		G2	780	894	XHP50A-00-0000-0D0UG20E1
				F4	730	837	XHP50A-00-0000-0D0UF40E1
		0	68	J4	1120	1284	XHP50A-00-0000-0D00J40DV
		U	08	J2	1040	1192	XHP50A-00-0000-0D00J20DV
		70		J4	1120	1284	XHP50A-00-0000-0D0BJ40DV
		70		J2	1040	1192	XHP50A-00-0000-0D0BJ20DV
	1A, 1B, 1C, 1D,			J2	1040	1192	XHP50A-00-0000-0D0HJ20DV
6000 K	1R, 1S, 1T, 1U, 2A, 2B, 2C, 2D,	80		H4	970	1112	XHP50A-00-0000-0D0HH40DV
	2R, 2S, 2T, 2U			H2	900	1032	XHP50A-00-0000-0D0HH20DV
				H2	900	1032	XHP50A-00-0000-0D0UH20DV
		90		G4	840	963	XHP50A-00-0000-0D0UG40DV
		90		G2	780	894	XHP50A-00-0000-0D0UG20DV
				F4	730	837	XHP50A-00-0000-0D0UF40DV
		0	68	J4	1120	1284	XHP50A-00-0000-0D00J40E2
		0	00	J2	1040	1192	XHP50A-00-0000-0D00J20E2
		70		J4	1120	1284	XHP50A-00-0000-0D0BJ40E2
		70		J2	1040	1192	XHP50A-00-0000-0D0BJ20E2
				J2	1040	1192	XHP50A-00-0000-0D0HJ20E2
5700 K	2A, 2B, 2C, 2D	80		H4	970	1112	XHP50A-00-0000-0D0HH40E2
				H2	900	1032	XHP50A-00-0000-0D0HH20E2
				H2	900	1032	XHP50A-00-0000-0D0UH20E2
		90		G4	840	963	XHP50A-00-0000-0D0UG40E2
		90		G2	780	894	XHP50A-00-0000-0D0UG20E2
				F4	730	837	XHP50A-00-0000-0D0UF40E2

Nominal		С	RI	Minin	num Lumin	ous Flux	
CCT	Chromaticity Regions	Min	Тур	Group	Flux l(m) @ 85 °C	Flux (lm) @ 25 °C*	Order Code
				J4	1120	1284	XHP50A-00-0000-0D00J40E3
		0	68	J2	1040	1192	HP50A-00-0000-0D00J20E3
				H4	970	1112	XHP50A-00-0000-0D00H40E3
				J4	1120	1284	XHP50A-00-0000-0D0BJ40E3
		70		J2	1040	1192	XHP50A-00-0000-0D0BJ20E3
				H4	970	1112	XHP50A-00-0000-0D0BH40E3
5000 K	3A, 3B, 3C, 3D			J2	1040	1192	XHP50A-00-0000-0D0HJ20E3
5000 K	3A, 3D, 3C, 3D	80		H4	970	1112	XHP50A-00-0000-0D0HH40E3
				H2	900	1032	XHP50A-00-0000-0D0HH20E3
				H2	900	1032	XHP50A-00-0000-0D0UH20E3
				G4	840	963	XHP50A-00-0000-0D0UG40E3
		90		G2	780	894	XHP50A-00-0000-0D0UG20E3
				F4	730	837	XHP50A-00-0000-0D0UF40E3
				F2	680	780	XHP50A-00-0000-0D0UF20E3
				J4	1120	1284	XHP50A-00-0000-0D00J40E4
		0	68	J2	1040	1192	XHP50A-00-0000-0D00J20E4
				H4	970	1112	XHP50A-00-0000-0D00H40E4
				J4	1120	1284	XHP50A-00-0000-0D0BJ40E4
		70		J2	1040	1192	XHP50A-00-0000-0D0BJ20E4
				H4	970	1112	XHP50A-00-0000-0D0BH40E4
4500 K	4A, 4B, 4C, 4D			H4	970	1112	XHP50A-00-0000-0D0HH40E4
		80		H2	900	1032	XHP50A-00-0000-0D0HH20E4
				G4	840	963	XHP50A-00-0000-0D0HG40E4
				G4	840	963	XHP50A-00-0000-0D0UG40E4
		90		G2	780	894	XHP50A-00-0000-0D0UG20E4
		90		F4	730	837	XHP50A-00-0000-0D0UF40E4
				F2	680	780	XHP50A-00-0000-0D0UF20E4

FLUX CHARACTERISTICS, ANSI WHITE ORDER CODES AND BINS - CONTINUED

- Cree maintains a tolerance of ±7% on flux and power measurements, ±0.005 on chromaticity (CCx, CCy) measurements and a tolerance of ±2 on CRI measurements. See the Measurements section (page 28).
- Cree XLamp XHP50 LED order codes specify only a minimum flux bin and not a maximum. Cree may ship reels in flux bins higher than the minimum specified by the order code without advance notice. Shipments will always adhere to the chromaticity bin restrictions specified by the order code.
- * Flux values @ 25 °C are calculated and for reference only.

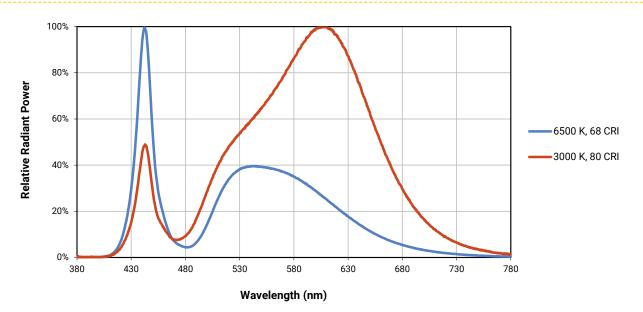


Nominal		С	RI	Minir	num Lumin	ous Flux	
CCT	Chromaticity Regions	Min	Тур	Group	Flux l(m) @ 85 °C	Flux (lm) @ 25 °C*	Order Code
				J2	1040	1192	XHP50A-00-0000-0D00J20E5
		0	68	H4	970	1112	XHP50A-00-0000-0D00H40E5
		70		J2	1040	1192	XHP50A-00-0000-0D0BJ20E5
		70		H4	970	1112	XHP50A-00-0000-0D0BH40E5
				H4	970	1112	XHP50A-00-0000-0D0HH40E5
4000 K	5A, 5B, 5C, 5D	80		H2	900	1032	XHP50A-00-0000-0D0HH20E5
				G4	840	963	XHP50A-00-0000-0D0HG40E5
		90		G4	840	963	XHP50A-00-0000-0D0UG40E5
				G2	780	894	XHP50A-00-0000-0D0UG20E5
				F4	730	837	XHP50A-00-0000-0D0UF40E5
				F2	680	780	XHP50A-00-0000-0D0UF20E5
				J2	1040	1192	XHP50A-00-0000-0D0BJ20E6
3500 K	6A, 6B, 6C, 6D	70		H4	970	1112	XHP50A-00-0000-0D0BH40E6
				H2	900	1032	XHP50A-00-0000-0D0BH20E6
				J2	1040	1192	XHP50A-00-0000-0D0BJ20E7
3000 K		70		H4	970	1112	XHP50A-00-0000-0D0BH40E7
	7A, 7B, 7C, 7D			H2	900	1032	XHP50A-00-0000-0D0BH20E7
				G4	840	963	XHP50A-00-0000-0D0BG40E7

FLUX CHARACTERISTICS, ANSI WHITE ORDER CODES AND BINS - CONTINUED

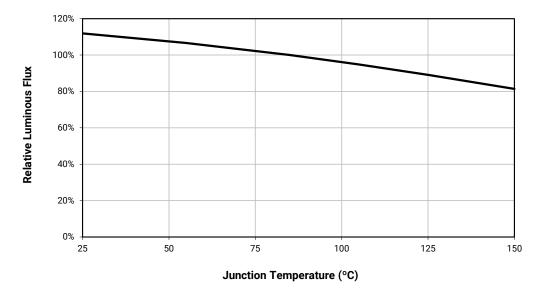
- Cree maintains a tolerance of ±7% on flux and power measurements, ±0.005 on chromaticity (CCx, CCy) measurements and a tolerance of ±2 on CRI measurements. See the Measurements section (page 28).
- Cree XLamp XHP50 LED order codes specify only a minimum flux bin and not a maximum. Cree may ship reels in flux bins higher than the minimum specified by the order code without advance notice. Shipments will always adhere to the chromaticity bin restrictions specified by the order code.
- * Flux values @ 25 °C are calculated and for reference only.

RELATIVE SPECTRAL POWER DISTRIBUTION

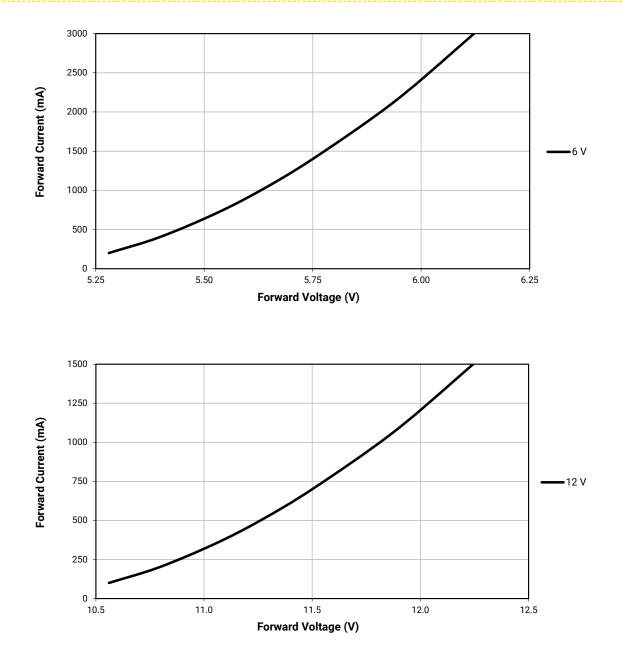


RELATIVE FLUX VS. JUNCTION TEMPERATURE

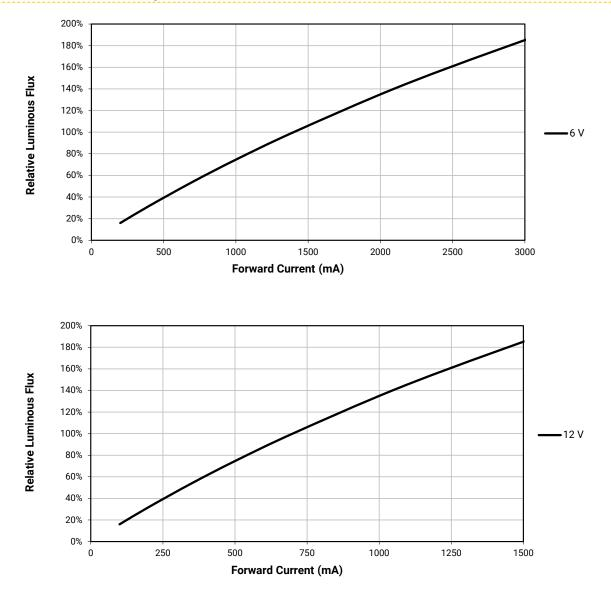
Reference condition: 6 V, I_F = 1400 mA; 12 V, I_F = 700 mA



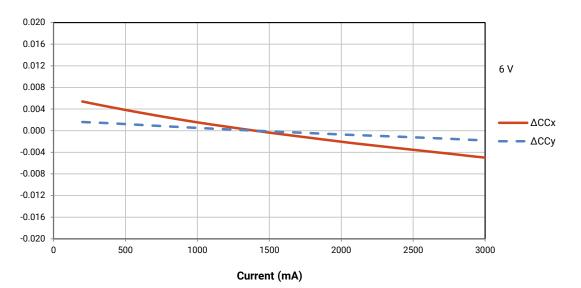
ELECTRICAL CHARACTERISTICS ($T_J = 85 °C$)

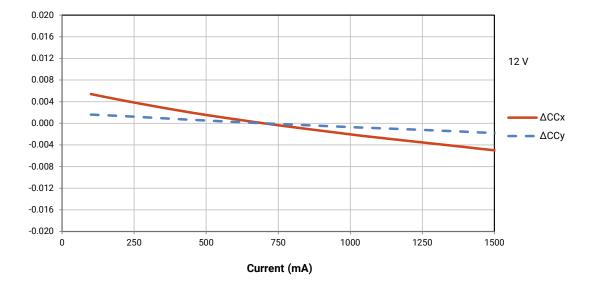


RELATIVE FLUX VS. CURRENT (T_J = 85 °C)

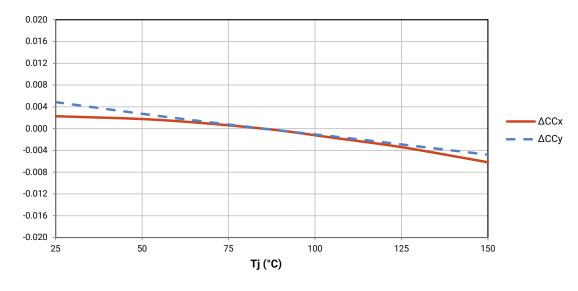


RELATIVE CHROMATICITY VS CURRENT (WARM WHITE)





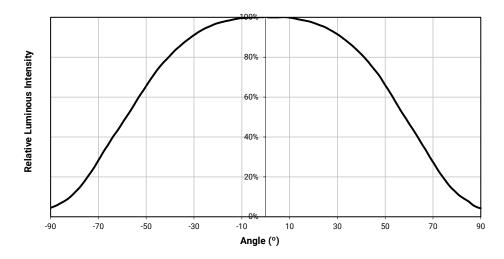
RELATIVE CHROMATICITY VS TEMPERATURE (WARM WHITE)



Reference condition: 6 V, I_F = 1400 mA; 12 V, I_F = 700 mA

TYPICAL SPATIAL DISTRIBUTION

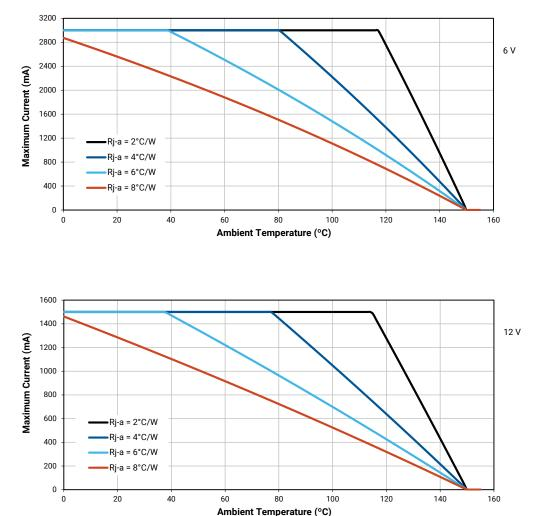
Reference condition: T_1 = 85 °C; 6 V, I_F = 1400 mA; 12 V, I_F = 700 mA





THERMAL DESIGN

The maximum forward current is determined by the thermal resistance between the LED junction and ambient. It is crucial for the end product to be designed in a manner that minimizes the thermal resistance from the solder point to ambient in order to optimize lamp life and optical characteristics.





PERFORMANCE GROUPS – LUMINOUS FLUX (T_J = 85 °C)

XLamp XHP50 LEDs are tested for luminous flux and placed into one of the following luminous-flux groups.

Group Code	Minimum Luminous Flux	Maximum Luminous Flux
E4	635	680
F2	680	730
F4	730	780
G2	780	840
G4	840	900
H2	900	970
H4	970	1040
J2	1040	1120
J4	1120	1200

PERFORMANCE GROUPS – CHROMATICITY

XLamp XHP50 LEDs are tested for chromaticity and placed into one of the regions defined by the following bounding coordinates.

EasyV	Vhite Color Ter	nperatures – 2	-Step
Bin Code	ССТ	х	у
		0.3777	0.3739
40H	4000 K	0.3797	0.3816
40H	4000 K	0.3861	0.3855
		0.3838	0.3777
		0.4022	0.3858
35H	3500 K	0.4053	0.3942
330	3300 K	0.4125	0.3977
		0.4091	0.3891
		0.4287	0.3975
30H	3000 K	0.4328	0.4064
300	3000 K	0.4390	0.4086
		0.4347	0.3996
		0.4524	0.4048
27H	2700 K	0.4574	0.4140
2/П	2700 K	0.4633	0.4154
		0.4581	0.4062

PERFORMANCE GROUPS – CHROMATICITY (CONTINUED)

	EasyWhite Color Temperatures – 3-Step Ellipse					
Bin Code	Bin Code CCT	Center	Point	Major Axis	Minor Axis	Rotation Angle
Bill Code	CCI	x	У	а	b	(°)
50G	5000 K	0.3447	0.3553	0.00840	0.00312	65.0
45G	4500 K	0.3611	0.3658	0.00852	0.00330	61.5
40G	4000 K	0.3818	0.3797	0.00939	0.00402	53.7
35G	3500 K	0.4073	0.3917	0.00927	0.00414	54.0
30G	3000 K	0.4338	0.4030	0.00834	0.00408	53.2
27G	2700 K	0.4577	0.4099	0.00834	0.00420	48.5

	EasyWhite Color Temperatures - 5-Step Ellipse					
		Cente	r Point	Major Axis	Minor Axis	Rotation Angle
Bin Code	ССТ	x	У	а	b	(°)
50E	5000 K	0.3447	0.3553	0.01400	0.00520	65.0
45E	4500 K	0.3611	0.3658	0.01420	0.00550	61.5
40E	4000 K	0.3818	0.3797	0.01565	0.00670	53.7
35E	3500 K	0.4073	0.3917	0.01545	0.00690	54.0
30E	3000 K	0.4338	0.4030	0.01390	0.00680	53.2

ANSI White Bins			
ССТ	Bin Code	х	у
		0.2950	0.2970
	0A0	0.2920	0.3060
	UAU	0.2984	0.3133
		0.3009	0.3042
		0.2920	0.3060
	080	0.2895	0.3135
	0B0	0.2962	0.3220
7000 K		0.2984	0.3133
7000 K		0.2984	0.3133
	0C0	0.2962	0.3220
	000	0.3028	0.3304
		0.3048	0.3207
		0.2984	0.3133
	000	0.3048	0.3207
	000	0.3068	0.3113
		0.3009	0.3042

ANSI White Bins			
ССТ	Bin Code	x	у
		0.2980	0.2880
	0R0	0.2950	0.2970
	UKU	0.3009	0.3042
		0.3037	0.2937
		0.2895	0.3135
	0S0	0.2870	0.3210
		0.2937	0.3312
7000 K		0.2962	0.3220
7000 K		0.2962	0.3220
	0T0	0.2937	0.3312
	010	0.3005	0.3415
		0.3028	0.3304
		0.3037	0.2937
	000	0.3009	0.3042
	000	0.3068	0.3113
		0.3093	0.2993

ANSI White Bins				
ССТ	Bin Code	x	у	
		0.3048	0.3207	
	1A0	0.3130	0.3290	
	TAU	0.3144	0.3186	
		0.3068	0.3113	
		0.3028	0.3304	
	1B0	0.3115	0.3391	
		0.3130	0.3290	
7000 K		0.3048	0.3207	
7000 K	1C0	0.3115	0.3391	
		0.3205	0.3481	
		0.3213	0.3373	
		0.3130	0.3290	
		0.3130	0.3290	
	1D0	0.3213	0.3373	
	100	0.3221	0.3261	
		0.3144	0.3186	

v

0.3243

0.3300

0.3180

0.3120

0.3602

0.3690

0.3538

0.3462

0.3690

0.3762

0.3616

0.3538

0.3300

0.3369

0.3245

0.3180

ANSI White Bins

х

0.3222

0.3290

0.3290

0.3231

0.3196

0.3290

0.3290

0.3207

0.3290

0.3381

0.3376

0.3290

0.3290

0.3366

0.3361

0.3290

Bin Code

2R0

2S0

2T0

2U0

ССТ

6000 K



PERFORMANCE GROUPS - CHROMATICITY (CONTINUED)

ANSI White Bins			
ССТ	Bin Code	х	у
		0.3068	0.3113
	1R0	0.3144	0.3186
	IRU	0.3161	0.3059
		0.3093	0.2993
		0.3005	0.3415
	1S0	0.3099	0.3509
	150	0.3115	0.3391
7000 K		0.3028	0.3304
7000 K		0.3099	0.3509
	1T0	0.3196	0.3602
	110	0.3205	0.3481
		0.3115	0.3391
		0.3144	0.3186
	1U0	0.3221	0.3261
	100	0.3231	0.3120
		0.3161	0.3059

ANSI White Bins				
ССТ	Bin Code	x	у	
		0.3215	0.3350	
	2A0	0.3290	0.3417	
	ZAU	0.3290	0.3300	
		0.3222	0.3243	
		0.3207	0.3462	
	2B0	0.3290	0.3538	
	200	0.3290	0.3417	
6000 K		0.3215	0.3350	
0000 K		0.3290	0.3538	
	2C0	0.3376	0.3616	
	200	0.3371	0.3490	
		0.3290	0.3417	
	2D0	0.3290	0.3417	
		0.3371	0.3490	
	200	0.3366	0.3369	
		0.3290	0.3300	

ANSI White Bins				
сст	Bin Code	x	у	
		0.3530	0.3597	
	440	0.3615	0.3659	
	4AU	0.3512	0.3465	
		0.3515	0.3487	
		0.3548	0.3736	
	4B0	0.3641	0.3804	
		0.3530	0.3597	
4500 K		0.3533	0.362	
4000 K	4C0	0.3641	0.3804	
		0.3736	0.3874	
		0.3702	0.3722	
		0.3615	0.3659	
		0.3615	0.3659	
	4D0	0.3702	0.3722	
	400	0.3670	0.3578	
		0.3590	0.3521	

ССТ	Bin Code	x	у
		0.3371	0.3490
	340	0.3451	0.3554
	3A0	0.3440	0.3427
		0.3366	0.3369
		0.3376	0.3616
	3B0	0.3463	0.3687
	300	0.3451	0.3554
5000 K		0.3371	0.3490
3000 K		0.3463	0.3687
	3C0	0.3551	0.3760
	300	0.3533	0.3620
		0.3451	0.3554
		0.3451	0.3554
	3D0	0.3533	0.3620
	300	0.3515	0.3487
		0.3440	0.3427

ANSI White Bins



PERFORMANCE GROUPS - CHROMATICITY (CONTINUED)

ANSI White Bins			
ССТ	Bin Code	x	у
		0.3670	0.3578
	5A0	0.3702	0.3722
	JAU	0.3825	0.3798
		0.3783	0.3646
		0.3702	0.3722
	5B0	0.3736	0.3874
	300	0.3869	0.3958
4000 K		0.3825	0.3798
4000 K		0.3825	0.3798
	5C0	0.3869	0.3958
	500	0.4006	0.4044
		0.3950	0.3875
		0.3783	0.3646
	5D0	0.3825	0.3798
	500	0.3950	0.3875
		0.3898	0.3716

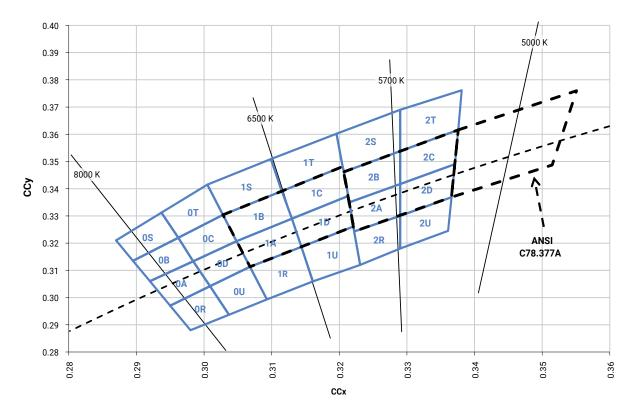
ANSI White Bins				
ССТ	Bin Code	x	у	
		0.3889	0.3690	
	640	0.3941	0.3848	
	0A0	0.4080	0.3916	
		0.4017	0.3751	
		0.3941	0.3848	
	6B0	0.3996	0.4015	
		0.4146	0.4089	
3500 K		0.4080	0.3916	
3500 K	6C0	0.4080	0.3916	
		0.4146	0.4089	
		0.4299	0.4165	
		0.4221	0.3984	
		0.4017	0.3751	
	6D0	0.4080	0.3916	
	000	0.4221	0.3984	
		0.4147	0.3814	

ANSI White Bins				
ССТ	Bin Code	x	у	
		0.4147	0.3814	
	740	0.4221	0.3984	
	7A0	0.4342	0.4028	
		0.4259	0.3853	
		0.4221	0.3984	
	7B0	0.4299	0.4165	
		0.4430	0.4212	
3000 K		0.4342	0.4028	
3000 K		0.4342	0.4028	
	700	0.4430	0.4212	
	700	0.4562	0.4260	
		0.4465	0.4071	
		0.4259	0.3853	
	7D0	0.4342	0.4028	
	700	0.4465	0.4071	
		0.4373	0.3893	

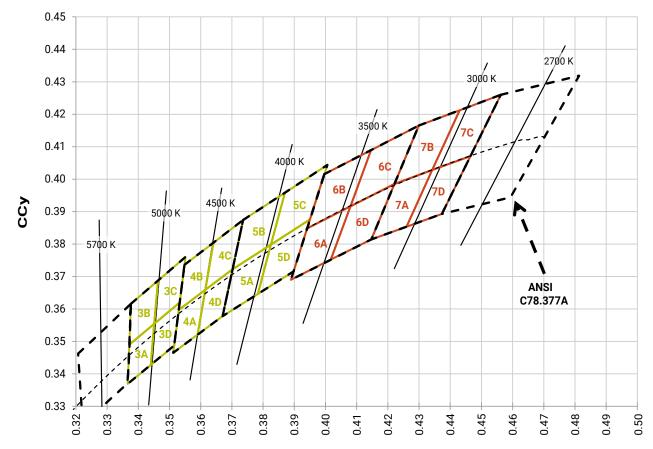
XLAMP® XHP50 LED

CREE'S STANDARD WHITE CHROMATICITY REGIONS PLOTTED ON THE 1931 CIE CURVE

ANSI Cool White



CREE'S STANDARD WHITE CHROMATICITY REGIONS PLOTTED ON THE 1931 CIE CURVE - CONTINUED

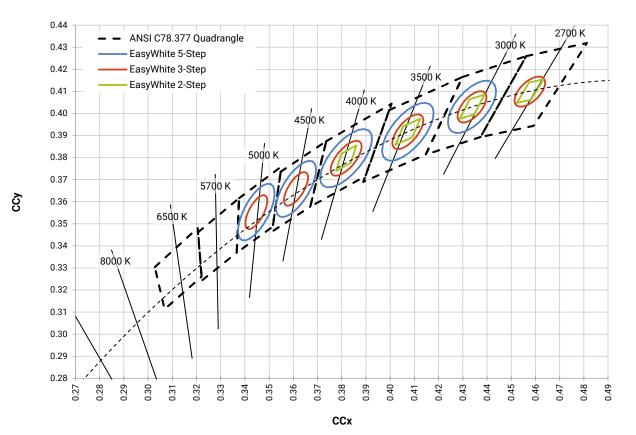


ANSI Neutral White and ANSI Warm White

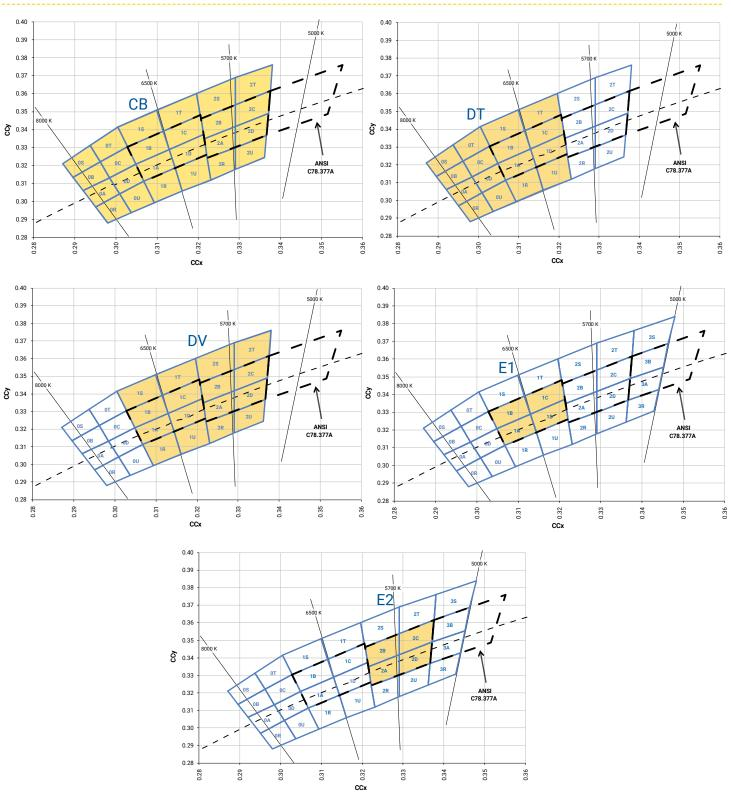
XLAMP® XHP50 LED



CREE'S STANDARD WHITE CHROMATICITY REGIONS PLOTTED ON THE 1931 CIE CURVE - CONTINUED







CREE'S STANDARD COOL WHITE KITS PLOTTED ON ANSI STANDARD CHROMATICITY REGIONS

Copyright © 2014-2017 Cree, Inc. All rights reserved. The information in this document is subject to change without notice. Cree®, XLamp® and EasyWhite® are registered trademarks and the Cree logo and SC5 Technology" are trademarks of Cree, Inc. UL® and the UR logo are registered trademarks of UL LLC.

CREE 🚖

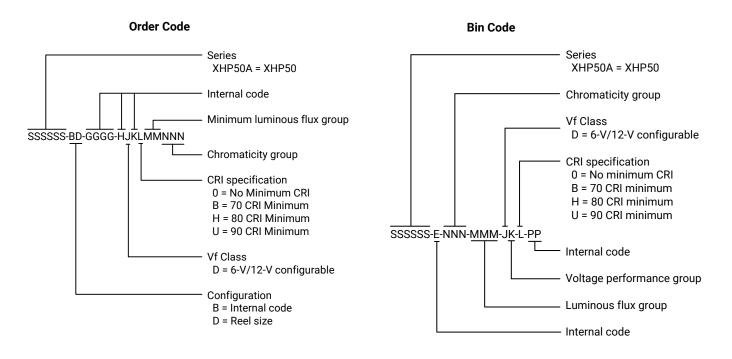
0.45 0.44 2700 K 3000 K 0.43 E7 1 0.42 3500 K 'C **E6** 0.41 7B 4000 K 6C 1 0.40 E5 6B 4500 K 7D 5C <u>ට</u> 0.39 . 5000 K 6D **E4** 5B 0.38 ANSI C78.377A 5D E3 0.37 **4**F 5A 3C **4**D 0.36 3B 0.35 0.34 0.33 0.32 0.33 0.35 0.42 0.44 0.45 0.47 0.49 0.50 0.34 0.36 0.37 0.38 0.39 0.40 0.41 0.43 0.46 0.48 CCx

CREE'S STANDARD WARM AND NEUTRAL WHITE KITS PLOTTED ON ANSI STANDARD CHROMATICITY REGIONS

CREE 🔶

BIN AND ORDER-CODE FORMATS

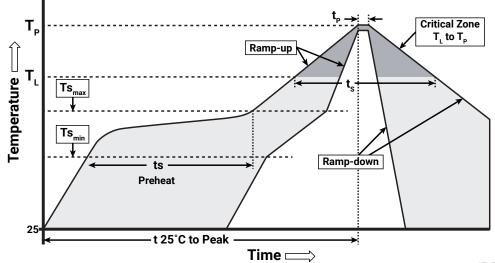
Bin codes and order codes for XHP50 LEDs are configured in the following manner:



REFLOW SOLDERING CHARACTERISTICS

In testing, Cree has found XLamp XHP50 LEDs to be compatible with JEDEC J-STD-020C, using the parameters listed below. As a general guideline, Cree recommends that users follow the recommended soldering profile provided by the manufacturer of the solder paste used.

Note that this general guideline may not apply to all PCB designs and configurations of reflow soldering equipment.



IPC/JEDEC J-STD-020C

Profile Feature	Lead-Free Solder
Average Ramp-Up Rate (Ts $_{max}$ to T $_{p}$)	1.2 °C/second
Preheat: Temperature Min (Ts _{min})	120 °C
Preheat: Temperature Max (Ts _{max})	170 °C
Preheat: Time (ts _{min} to ts _{max})	65-150 seconds
Time Maintained Above: Temperature (T_L)	217 °C
Time Maintained Above: Time (t_{L})	45-90 seconds
Peak/Classification Temperature (Tp)	235 - 245 °C
Time Within 5 °C of Actual Peak Temperature (tp)	20-40 seconds
Ramp-Down Rate	1 - 6 °C/second
Time 25 °C to Peak Temperature	4 minutes max.

Note: All temperatures refer to the topside of the package, measured on the package body surface.

NOTES

Measurements

The luminous flux, radiant power, chromaticity, forward voltage and CRI measurements in this document are binning specifications only and solely represent product measurements as of the date of shipment. These measurements will change over time based on a number of factors that are not within Cree's control and are not intended or provided as operational specifications for the products. Calculated values are provided for informational purposes only and are not intended as specifications.

Pre-Release Qualification Testing

Please read the LED Reliability Overview for details of the qualification process Cree applies to ensure long-term reliability for XLamp LEDs and details of Cree's pre-release qualification testing for XLamp LEDs.

Lumen Maintenance

Cree now uses standardized IES LM-80-08 and TM-21-11 methods for collecting long-term data and extrapolating LED lumen maintenance. For information on the specific LM-80 data sets available for this LED, refer to the public LM-80 results document.

Please read the Long-Term Lumen Maintenance application note for more details on Cree's lumen maintenance testing and forecasting. Please read the Thermal Management application note for details on how thermal design, ambient temperature, and drive current affect the LED junction temperature.

Moisture Sensitivity

Cree recommends keeping XLamp LEDs in the provided, resealable moisture-barrier packaging (MBP) until immediately prior to soldering. Unopened MBPs that contain XLamp LEDs do not need special storage for moisture sensitivity.

Once the MBP is opened, XLamp XHP50 LEDs may be stored as MSL 1 per JEDEC J-STD-033, meaning they have unlimited floor life in conditions of \leq 30 °C/85% relative humidity (RH). Regardless of the storage condition, Cree recommends sealing any unsoldered LEDs in the original MBP.

RoHS Compliance

The levels of RoHS restricted materials in this product are below the maximum concentration values (also referred to as the threshold limits) permitted for such substances, or are used in an exempted application, in accordance with EU Directive 2011/65/EC (RoHS2), as implemented January 2, 2013. RoHS Declarations for this product can be obtained from your Cree representative or from the Product Ecology section of the Cree website.

REACh Compliance

REACh substances of very high concern (SVHCs) information is available for this product. Since the European Chemical Agency (ECHA) has published notice of their intent to frequently revise the SVHC listing for the foreseeable future, please contact a Cree representative to insure you get the most up-to-date REACh SVHC Declaration. REACh banned substance information (REACh Article 67) is also available upon request.



NOTES - CONTINUED

UL® Recognized Component

Level 4 enclosure consideration. The LED package or a portion thereof has been investigated as a fire and electrical enclosure per ANSI/ UL 8750.

Vision Advisory

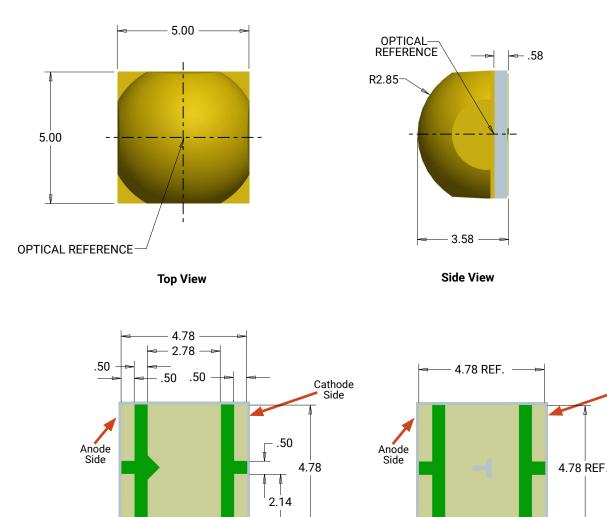
WARNING: Do not look at an exposed lamp in operation. Eye injury can result. For more information about LEDs and eye safety, please refer to the LED Eye Safety application note.

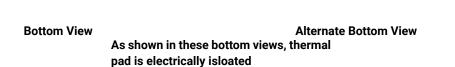
Cathode Side

MECHANICAL DIMENSIONS

Thermal vias, if present, are not shown on these drawings.

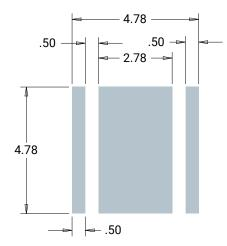
All dimensions are ±.13 mm unless otherwise indicated.

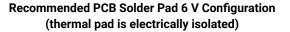


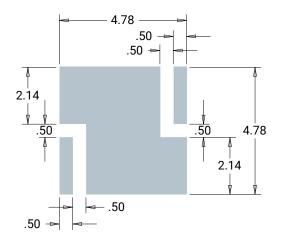


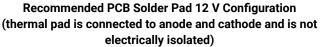


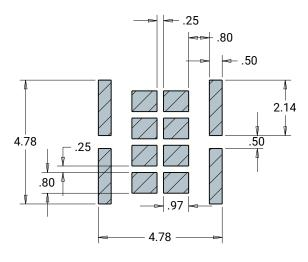
MECHANICAL DIMENSIONS - CONTINUED







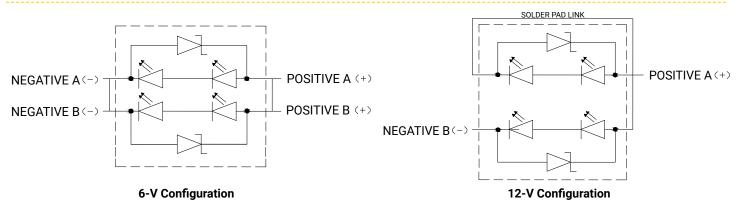




Recommended Stencil Pattern 6 V & 12 V Configurations (shaded area is open)



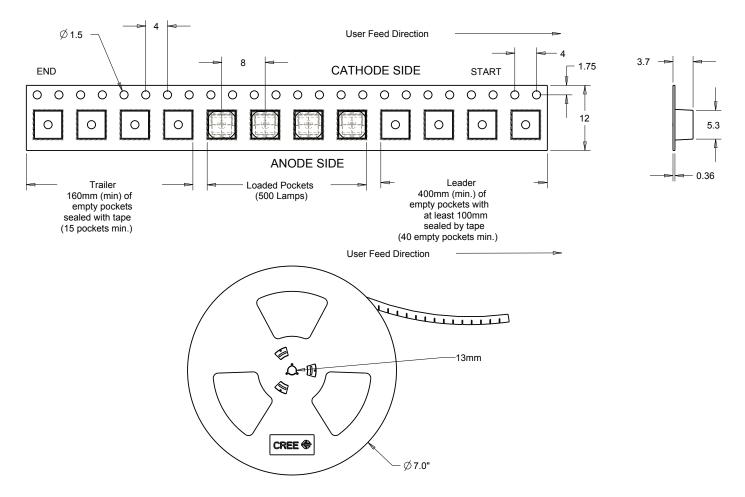
ELECTRICAL CONFIGURATION



TAPE AND REEL

All Cree carrier tapes conform to EIA-481D, Automated Component Handling Systems Standard.

All dimensions are ±.13 mm unless otherwise indicated.





PACKAGING

